

Beerwah State High School

DAYMAP: STUDENT PORTAL

Using Daymap

How to access Daymap



- 1. Type the following URL into an Internet search engine: https://beerwahshs.eq.daymap.net/
- 2. Select the DayMap link on the Beerwah SHS website



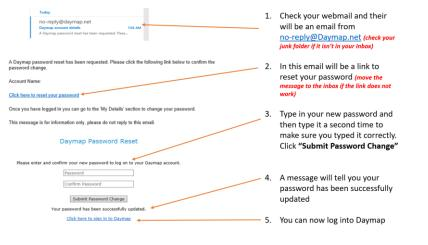
Access the Daymap site



Forgotten Password – Step 1



Forgotten Password – Step 2





Beerwah State High School

Daymap – Timetable view



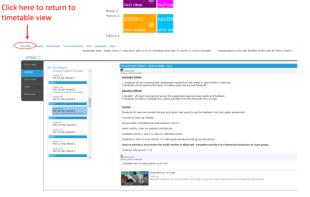
This screen will show students:

- 1. The current week
- Their timetable for the current week. Showing the attendance as marked by teachers (tick or cross in lesson)
- 3. Any Homework set by teachers
- 4. Any assessment tasks set by teachers
- 5. Any messages from school staff
- 6. The school notices
- Their own dairy notes (that they can add)

School Notices



Checking class notes from teachers



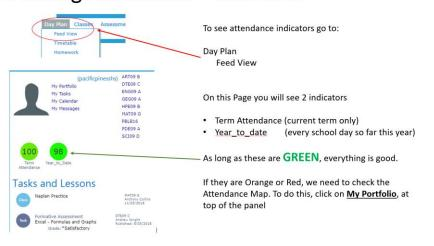
Click on a class in the Timetable to access the class notes

This screen will show the lessons for the class and any class notes that the teacher has added to the class.

This section will allow the student to access:

- Class Feed
- The lessons for the class (past and future)
- Class posts messages from the teacher to the students in the class
- Assessment tasks to be completed
- Resources added to the class (files, links etc)


Checking Attendance – Indicators





Beerwah State High School

Checking Attendance – Attendance Map



The My Portfolio Page has 6 sections:

- Home
- This Week
- Attendance
- Assessment
- Reports
- · My Details

Attendance will show us where we have issues affecting the colour of the indicators.

Anything showing as RED, shows full day absences

