

## **DAYMAP: SUBMITTING ASSESSMENT (student)**

### **Using Daymap**

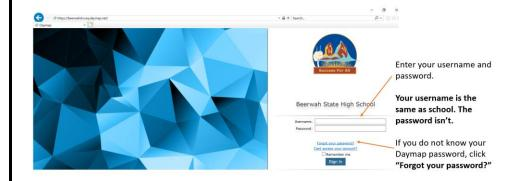
### How to access Daymap



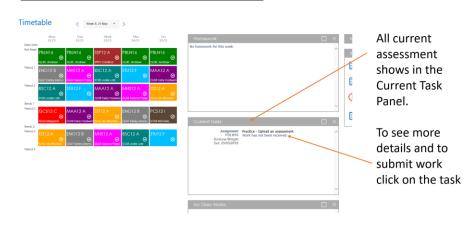
- 1. Type the following URL into an Internet search engine: https://beerwahshs.eq.daymap.net/
- 2. Select the DayMap link on the Beerwah SHS website



### Access the Daymap site



### **Current Assessment Tasks**



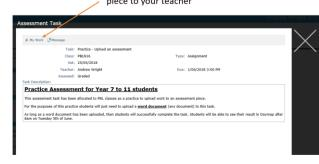
### Task Details Screen

All relevant details on the task show on this screen.

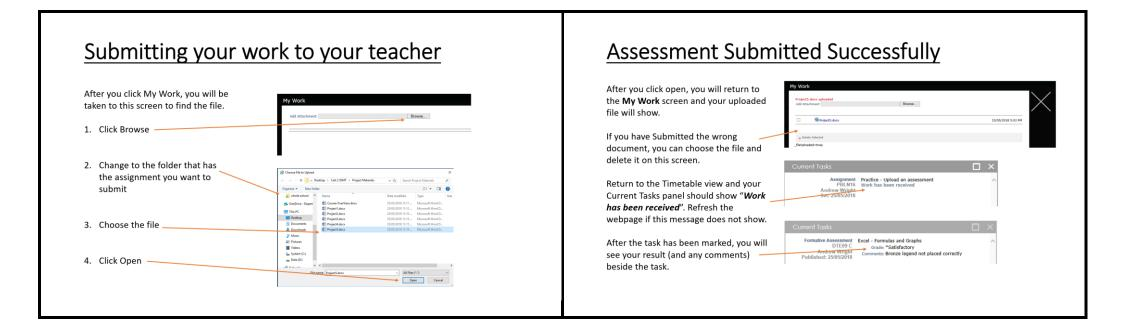
#### This screen shows:

- When the task was set (became visible)
- · When the task is due
- Details about the assessment piece
- Any attachments (task sheet, criteria sheet, website links etc)
- Submit your work to your teacher using the My Work link at the top.

Click <u>My Work</u> to submit your assessment piece to your teacher

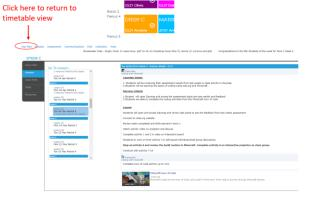








### Checking class notes from teachers



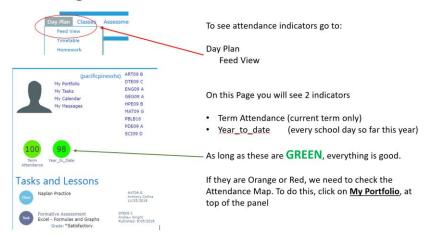
Click on a class in the Timetable to access the class notes

This screen will show the lessons for the class and any class notes that the teacher has added to the class.

This section will allow the student to access:


- Class Feed
- The lessons for the class (past and future)
- Class posts messages from the teacher to the students in the class
- Assessment tasks to be completed
- Resources added to the class (files, links etc)

## Checking Attendance – Indicators





### Checking Attendance – Attendance Map



The My Portfolio Page has 6 sections:

- Home
- This Week
- Attendance
- Assessment
- Reports
- · My Details

Attendance will show us where we have issues affecting the colour of the indicators.

Anything showing as RED, shows full day absences

